

2022 VIOLENCE & DISRUPTION STATISTICS



In a year marked by a devastating Supreme Court decision and subsequent state abortion bans, anti-abortion extremists were emboldened and there was an increase in major incidents targeting abortion providers, including arsons, burglaries, death threats, and invasions.

Since 1977,
there have been
11 murders,
42 bombings,
200 arsons,
531 assaults,
492 clinic invasions,
375 burglaries, and
thousands of other
incidents of
criminal activities
directed at
patients, providers,
and volunteers.

OVERVIEW

The 2022 Violence & Disruption Statistics show increases in major incidents like arsons, burglaries, death threats, and invasions overall; a sharp increase in violence and disruption in states that are protective of abortion rights; and antiabortion centers ramping up efforts to deceive and obstruct patients seeking abortion care.

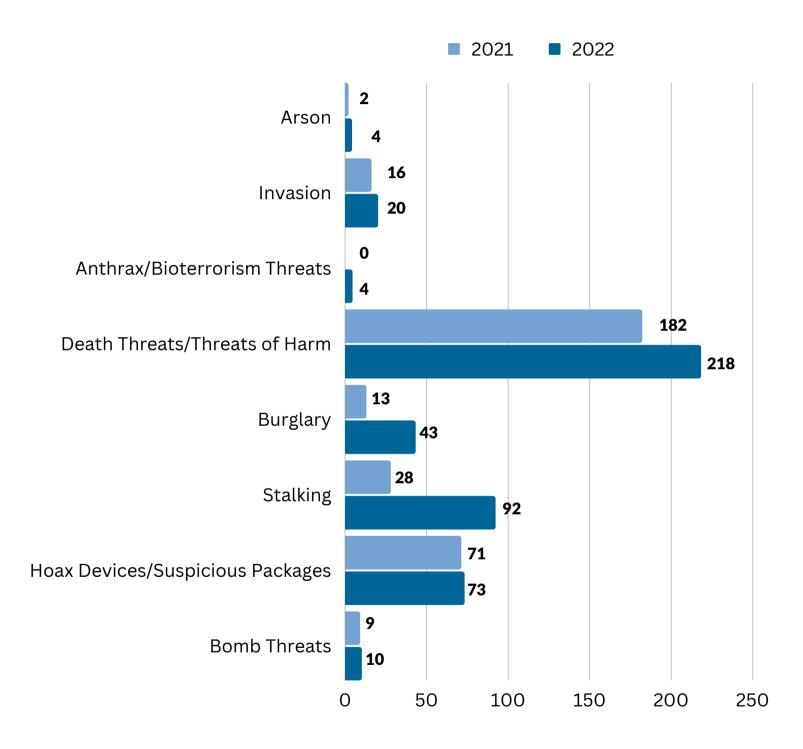
In a year marked by a devastating Supreme Court decision that overturned *Roe v. Wade*, and subsequent state abortion bans, anti-abortion extremists were emboldened and traveled to states where abortion remained legal to target clinics there.

The 2022 statistics show a decrease in some activities, including trespassing and assault and battery, which are likely attributed to clinic closures. In 2022, dozens of clinics across the country were forced to close as a result of state-level abortion bans and anti-abortion extremism. Some of the closed clinics were unable to report any data in 2022 and

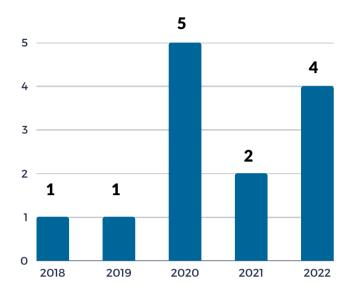
others only reported for part of the year. These closures account for some decreases in incidents, including reports of assault & battery as one of the clinics that closed had reported more than 100 incidents in 2021 and reported no data for 2022. We also suspect underreporting in some categories due to provider fatigue, staff turnover, and some clinics not having the staff or capacity to monitor or report protesters or other anti-abortion activity, especially as they managed surges in patients.

We have also seen anti-abortion individuals and groups begin to use encrypted communication tools and services like Signal, Telegram, Discord, and Session. These tools allow extremists to coordinate and share anti-abortion sentiment, actions, and tactics more privately and anonymously. This shift likely contributed to a slight decrease in the incidents of hate email/internet harassment that we were able to document in 2022.

2022 INCREASES



Arsons



In 2022, we saw a 100% increase in arsons compared to 2021. There were four reported arsons in 2022 and three of those took place in states that are protective of abortion rights.

One of the arsons took place at a clinic in Casper, Wyoming that was set to open in June 2022. On May 25, 2022, just a few weeks after the draft *Dobbs* decision was leaked, someone broke into the clinic and set it on fire. The arson devastated staff, delayed the clinic opening for almost a year, and cost hundreds of thousands of dollars in repairs. A suspect was arrested in connection with this crime in April 2023.



100%

Increase in arsons from 2021 to 2022

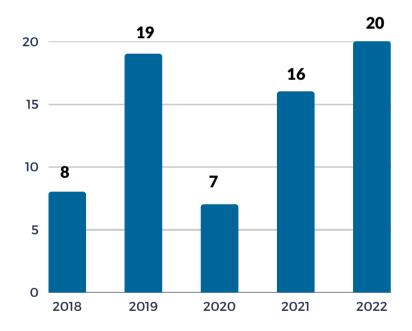


<u>Listen</u> to NAF member Julie Burkhart talk about experiencing an arson in May 2022

Invasions

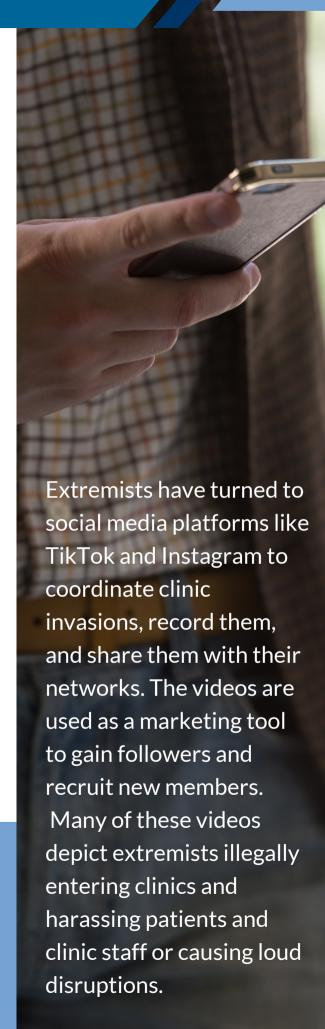
We once again documented an increase in clinic invasions, with 20 invasions reported in 2022.

Clinic invasions vary in length and can delay patient care. In some cases, the perpetrators make fake appointments to gain access to the clinic while posing as patients and they cause disruptions and refuse to leave until law enforcement is called. In others, they physically force their way into the clinic unannounced and refuse to leave.



25%

Increase in invasions from 2021 to 2022



Death Threats/Threats of Harm

Examples of threats posted online in 2022

"Me and the boys about to bomb a planned parenthood"

"Time to bomb abortion clinics"

"pro-life but has access to anthrax and will use it against ppl in planned parenthood"

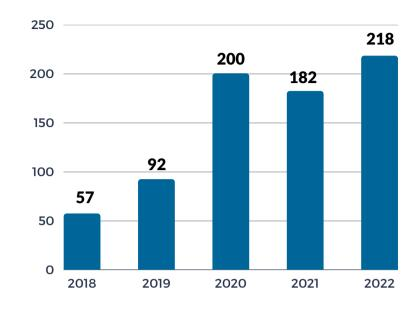
"This is 2022. Its [sic] time to take all the abortionists and burn them at the stake. They are witches."

"Hey it's okay to set fire to abortion clinics! Especially when your assassins for hire are still inside! Preferably when they also cannot escape!"

"Death to abortionists"

"The abortion clinic is now a free fire zone."





Abortion care providers continued to receive focused threats through phone calls, text messages, online posts, flyers, and in the mail. This hate speech often escalates into death threats and threats of harm.

In 2022, we documented a 20% increase in death threats/threats of harm over 2021.

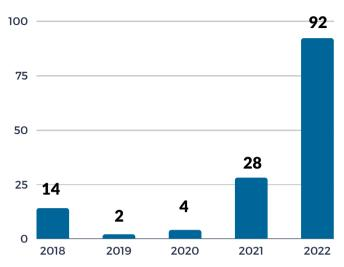
20%

Increase in death threats/threats of harm from 2021 to 2022



<u>Listen</u> to NAF member "Dr. B." talk about receiving a death threat in June 2022

Stalking



In 2022, we saw an increase in incidents of stalking targeting abortion clinic staff and patients. Providers reported being followed en route to and from clinics as well as people repeatedly stalking patients as they entered and exited clinics every week.

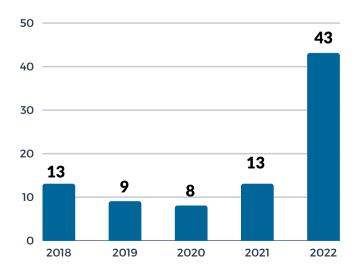
229%

Increase in stalking from 2021 to 2022

Anthrax/Bioterrorism Threats

For the first time in more than a decade, facilities reported receiving suspicious envelopes containing a white powdery substance. Letters threatening anthrax poisoning were first used to terrorize and disrupt reproductive health care clinics in October 1998, just days after the murder of abortion provider Dr. Barnett Slepian and the last reported incident was in 2011. In one of the incidents this year, a clinic in Ohio received an envelope with a threatening note, white powder, and the word "Anthrax" was observed. While investigation proved that none of the letters actually contained anthrax toxin, every case resulted in frightening clinic staff, disrupting services, and wasting valuable law enforcement resources.

Burglary



Burglaries increased 231% in 2022, with 43 incidents reported.

Burglary typically results in damage to property and carries a definite boldness to commit.

231%

Increase in burglary from 2021 to 2022

Incidents in Protective States

In 2022, many anti-abortion extremists shifted their attention to protective states after dozens of clinics were forced to close in states that banned abortion. Clinics in protective states saw a disproportionate increase in violence and disruption this year:

- Assault and batteries increased by 29% (compared to a 67% decrease overall)
- Stalking increased by 913% (compared to a 229% increase overall)
- Hoax Devices/Suspicious Packages increased by 21% (compared to a 3% increase overall)
- Bomb threats increased by 133% (compared to an 11% increase overall)
- Picketing increased by 21% (compared to a 2% decrease overall)
- Obstructions increased 538% (compared to a 14% decrease overall)

Overall (All States)	2021	2022
Murder	0	0
Attempted Murder	0	0
Bombing	0	0
Arson	2	4
Attempted Bombing / Arson	1	1
Invasion	16	20
Vandalism	123	101
Trespassing	977	395
Butyric Acid Attacks	0	0
Anthrax/Bioterrorism Threats	0	4
Assault & Battery	123	40
Kidnapping	0	0
Burglary	13	43
Stalking	28	92
Hate Mail/Harassing Calls	2,999	2,413
Hoax Devices/Suspicious Packages	71	73
Bomb Threats	9	10
Picketing	114,093	112,086
Obstruction	2,439	2,100
Blockades	11	6

U.S. "Protective"* States	2021	2022
Murder	0	0
Attempted Murder	0	0
Bombing	0	0
Arson	1	3
Attempted Bombing / Arson	0	1
Invasion	4	9
Vandalism	60	57
Trespassing	470	217
Butyric Acid Attacks	0	0
Anthrax/Bioterrorism Threats	0	3
Assault & Battery	7	9
Kidnapping	0	0
Burglary	5	10
Stalking	8	81
Hate Mail/Harassing Calls	2,204	1,318
Hoax Devices/Suspicious Packages	47	57
Bomb Threats	3	7
Picketing	33,907	40,863
Obstruction	45	287
Blockades	4	5

^{*&}quot;Protective" states include the following categories from the <u>Guttmacher Institute</u> as of May 9, 2023: Most protective, Very protective, Protective, and Some restrictions/protections (these states include DE, MI, NV, NH, RI, and VA).

Anti-Abortion Centers

Anti-abortion centers, sometimes called "crisis pregnancy centers" (CPCs), are fake clinics, often subsidized by taxpayer dollars, that use deceptive practices to dissuade people from seeking abortions. These centers exist in every state—even those that are protective of abortion rights—and they target not only people who live in those states, but those who are traveling from another state to access abortion care. Anti-abortion centers and attacks on abortion clinics are both instrumental to the infrastructure of the anti-abortion movement. CPCs are simply another tactic in the war on bodily autonomy and reproductive justice that work in tandem with others.

Anti-abortion centers are a major part of anti-abortion activists' post-*Dobbs* strategy. As clinics close or stop providing abortion care, anti-abortion centers are shifting their efforts to more sophisticated, planned-out attacks, and incidents are on the rise.

Anti-abortion centers attempt to block people's access to abortion care by:

- Lying to people about how far along they are in their pregnancy so they delay care or miss the deadline for their state's gestational limit;
- Opening anti-abortion centers next to clinics, mimicking the names of real clinics, and tricking clinic patients into coming into their centers; and
- o Packing clinic schedules with fake appointments so people who truly need care miss out.

Major social media companies help these anti-abortion centers. Google <u>directs</u> people to them in search results, and Meta <u>actively suppresses</u> accurate information on abortion while leaving anti-abortion misinformation in place.

In early 2023, the FBI announced a \$25,000 reward for anyone with information about a series of attacks on "reproductive health clinics" in 2022. But nine of the 10 organizations that the agency listed in its announcement are anti-abortion centers—not abortion clinics. The well-organized extremist violence against abortion providers should not be conflated with acts of vandalism against fake clinics. And many of the individuals and politicians who are suddenly concerned about the violence against these buildings have been silent for decades as medical providers have been stalked and murdered for doing their jobs—and some of those same people who are outraged now have even encouraged that violence against abortion providers.

In 2022, we saw anti-abortion centers attempt to take advantage of the confusion and chaos caused by the *Dobbs*-decision and state abortion bans. Especially in the new post-*Dobbs* landscape, it is essential to help patients access the care they want and need—and that starts with making sure they know the difference between a real health care facility, and an organization trying to trick them and force them into carrying an unwanted pregnancy to term.

Methodology

NAF has been tracking incidents of violence and disruption against reproductive health care providers since 1977. NAF asks our member facilities and allied organizations to submit monthly reports on the anti-abortion incidents that they experience. We conduct telephone and email follow up to our member clinics to acquire completed reports and to gather additional information about reported incidents as needed. If we are not able to validate an incident, it is not included in our statistics, which suggests that actual incidents are higher than reported. This year, 80% of our facility members reported data to us. In the 2022 statistics, we suspect underreporting in a number of categories, including picketing, hate mail/calls, hate email/internet harassment, obstruction, and trespassing.

NAF continues to work with an outside security firm to monitor threats and track scheduled anti-abortion events. NAF collects and compiles this data to detect patterns in anti-abortion criminal activities and appropriately report these trends to law enforcement. However, the shift among anti-abortion individuals and groups to use encrypted communication tools and services like Signal, Telegram, Discord, and Session likely contributed to a slight decrease in the incidents of hate email/internet harassment that we were able to document in 2022.

Numbers prior to 2013 represent the United States and Canada only. Numbers from 2013-2021 represent the United States, Canada, Mexico City, and Colombia, and numbers from 2022 represent the United States, Canada, and Colombia.

ACKNOWLEDGEMENTS

NAF's Security & Safe Access Program is generously supported by a number of private foundations and individual donors. We appreciate this ongoing support, which enables us to provide our members with 24/7 security support, trainings and assessments, and the collection and production of these statistics.

We offer special thanks to the Guttmacher Institute's Rachel Jones, PhD, for support around our methodology and <u>The Endora Project</u> for additional information about anti-abortion centers.

NATIONAL	NAF VIOLENCE AND DISR	UPTION STATISTICS (2020	- 2022)	
MOT ABORTION	INCIDENTS OF VIOLENCE	& DISRUPTION AGAINST	ABORTION PROVIDERS	
FEDERATION	2020	2021	2022	Totals 2020 - 2022
Violence				
Murder	0	0	0	0
Attempted Murder	0	0	0	0
Bombing	0	0	0	0
Arson	5	2	4	11
Attempted Bombing / Arson	4	1	1,	6
Invasion	7	16	20	43
Vandalism	80	123	101	304
Trespassing ¹	1,265	977	395	2,637
Butyric Acid Attacks	0	0	0	0
Anthrax / Bioterrorism Threats	0	0	4	4
Assault & Battery	54	123	40	217
Death Threats / Threats of Harm ²	200	182	218	600
Kidnapping	0	0	0	0
Burglary ³	8	13	43	64
Stalking ⁴	4	28	92	124
Totals	1,627	1,465	918	4,010
Disruption				
Hate Mail / Harassing Calls	3,413	2,999	2,413	8,825
Hate Email / Internet Harassment ⁵	24,646	25,026	19,765	69,437
Hoax Devices / Suspicious Packages ⁶	27	71	73	171
Bomb Threats	5	9	10	24
Picketing ⁷	115,517	114,093	112,086	341,696
Obstruction ⁸	2,712	2,439	2,100	7 ,251
Totals	146,320	144,637	136,447	427,404
Clinic Blockades				
Number of Incidents	2	11	6	19
Number of Arrests ⁹	18	27	20	65

¹Tabulation of trespassing began in 1999.

² Death Threats, as of 2015, include any reported or discovered "Threats of Harm."

³ This category includes incidents of Burglary, Robbery, and Theft that occurred at a reproductive health facility.

⁴ Stalking is defined as the persistent following, threatening, and harassing of an abortion provider, staff member, or patient away from the clinic. Tabulation of stalking incidents began in 1993.

⁵ Tabulation of email harassment began in 2002. As of mid-November 2015, enhanced technology allowed for an increased ability to document internet harassment.

⁶ Tabulation of hoax devices began in 2002.

 $^{^{7}}$ NAF changed its method of collecting picketing data in 2012. Obstruction was separated into its own category.

⁸ Tabulation of obstructions began in 2012. Obstruction is defined as the act of causing a delay or an attempt to cause a delay in the conduct of business or prevent persons from entering or exiting an area. This would apply to violations of the FACE Act.

⁹ The "number of arrests" represents the total number of arrests, not the total number of persons arrested. Many individuals were arrested multiple times.

NAF VIOLENCE AND DISRUPTION STATISTICS (2010 - 2019) INCIDENTS OF VIOLENCE & DISRUPTION AGAINST ABORTION PROVIDERS											
nat abortion federation	2010	2011	2012	2013	2014	2015	2016	2017	2018	2019	Totals 2010- 2019
Violence											
Murder	0	0	0	0	0	3	0	0	0	0	3
Attempted Murder	0	0	0	0	0	9	0	0	0	0	9
Bombing	0	1	0	0	0	0	0	0	0	0	1
Arson	0	1	5	0	1	4	1	1	1	1	15
Attempted Bombing / Arson	1	1	0	0	0	0	0	1	1	0	4
Invasion	0	0	0	8	1	6	7	11	8	19	60
Vandalism	22	27	12	5	12	67	109	92	125	70	541
Trespassing ¹	45	69	47	264	78	118	247	823	1,135	1,507	4,333
Butyric Acid Attacks	0	0	0	0	0	0	0	0	0	0	0
Anthrax / Bioterrorism Threats	1	1	0	0	0	0	0	0	0	0	2
Assault & Battery	4	3	7	0	1	6	36	36	15	24	132
Death Threats / Threats of Harm ²	2	2	6	2	1	94	33	62	57	92	351
Kidnapping	0	0	0	0	0	0	0	0	0	0	0
Burglary ³	13	8	5	0	1	9	66	34	13	9	158
Stalking ⁴	7	1	6	20	4	9	22	21	14	2	106
Totals	95	114	88	299	99	325	521	1,081	1,369	1,724	5,715
Disruption Disruption											
Hate Mail / Harassing Calls	404	365	452	420	367	373	869	1,156	1,388	3,123	8,917
Hate Email / Internet Harassment ⁵	44	17	41	88	91	25,839	42,726	15,773	21,252	22,366	128,237
Hoax Devices / Suspicious Packages ⁶	8	2	7	2	9	35	29	30	4	2	128
Bomb Threats	12	1	1	4	1	4	9	8	3	8	51
Picketing ⁷	6,347	4,780	5,706	5,574	5,402	21,715	61,562	78,114	99,409	123,228	411,837
Obstruction ⁸			79	396	251	242	580	1,704	3,038	3,387	9,677
Totals	6,815	5,165	6,286	6,484	6,121	48,208	105,775	96,785	125,094	152,114	558,847
Clinic Blockades											
Number of Incidents	1	5	6	3	23	45	51	104	43	9	290
Number of Arrests ⁹	0	0	4	1	0	0	1	10	2	0	18

¹ Tabulation of trespassing began in 1999.

² Death Threats, as of 2015, include any reported or discovered "Threats of Harm."

³ This category includes incidents of Burglary, Robbery, and Theft that occurred at a reproductive health facility.

⁴ Stalking is defined as the persistent following, threatening, and harassing of an abortion provider, staff member, or patient away from the clinic. Tabulation of stalking incidents began in 1993.

⁵ Tabulation of email harassment began in 2002. As of mid-November 2015, enhanced technology allowed for an increased ability to document internet harassment.

⁶ Tabulation of hoax devices began in 2002.

⁷ NAF changed its method of collecting picketing data in 2012. Obstruction was separated into its own category.

⁸ Tabulation of obstructions began in 2012. Obstruction is defined as the act of causing a delay or an attempt to cause a delay in the conduct of business or prevent persons from entering or exiting an area. This would apply to violations of the FACE Act.

⁹ The "number of arrests" represents the total number of arrests, not the total number of persons arrested. Many individuals were arrested multiple times.

national			RUPTION STA			PROVIDERS					
ABORTION FEDERATION	2000	2001	2002	2003	2004	2005	2006	2007	2008	2009	Totals 2000-09
Violence											
Murder	0	0	0	0	0	0	0	0	0	1	1
Attempted Murder	1	0	0	0	0	0	0	0	0	0	1
Bombing	0	1	0	0	0	0	0	0	0	0	1
Arson	2	2	1	3	2	2	0	2	0	0	14
Attempted Bombing / Arson	3	2	0	0	1	6	4	2	1	1	20
Invasion	4	2	1	0	0	0	4	7	6	1	25
/andalism	56	58	60	48	49	83	72	59	45	40	570
Trespassing ¹	81	144	163	66	67	633	336	122	148	104	1,864
Butyric Acid Attacks	0	0	0	0	0	0	0	0	0	0	0
Anthrax / Bioterrorism Threats	30	554	23	0	1	0	0	1	3	2	614
Assault & Battery	7	2	1	7	8	8	11	12	6	9	71
Death Threats / Threats of Harm ²	9	14	3	7	4	10	10	13	2	16	88
Kidnapping	0	0	0	0	0	0	1	0	0	0	1
Burglary ³	5	6	1	9	5	11	30	12	7	12	98
Stalking ⁴	17	10	12	3	15	8	6	19	19	1	110
Totals	215	795	265	143	152	761	474	249	237	187	3,478
Disruption											-7
Hate Mail / Harassing Calls	1,011	404	230	432	453	515	548	522	396	1,699	6,210
Hate Email /											
Internet Harassment ⁵			24	70	51	77	25	38	44	16	345
Hoax Devices / Suspicious				Alexandria.		170.0000	97707				200000
Packages ⁶			41	13	9	16	17	23	24	17	160
Bomb Threats	20	31	7	17	13	11	7	6	13	4	129
Picketing ⁷	8,478	9,969	10,241	11,348	11,640	13,415	13,505	11,113	12,503	8,388	110,600
Obstruction ⁸							, , , , , , , , , , , , , , , , , , ,				
Totals	9,509	10,404	10,543	11,880	12,166	14,034	14,102	11,702	12,980	10,124	117,444
Clinic Blockades											
Number of Incidents	4	2	4	10	34	4	13	7	8	1	87
Number of Arrests ⁹	0	0	0	0	0	0	0	3	1	0	4

¹Tabulation of trespassing began in 1999.

² Death Threats, as of 2015, include any reported or discovered "Threats of Harm."

³ This category includes incidents of Burglary, Robbery, and Theft that occurred at a reproductive health facility.

⁴ Stalking is defined as the persistent following, threatening, and harassing of an abortion provider, staff member, or patient away from the clinic. Tabulation of stalking incidents began in 1993.

⁵ Tabulation of email harassment began in 2002. As of mid-November 2015, enhanced technology allowed for an increased ability to document internet harassment.

⁶ Tabulation of hoax devices began in 2002.

⁷ NAF changed its method of collecting picketing data in 2012. Obstruction was separated into its own category.

⁸ Tabulation of obstructions began in 2012. Obstruction is defined as the act of causing a delay or an attempt to cause a delay in the conduct of business or prevent persons from entering or exiting an area. This would apply to violations of the FACE Act.

⁹ The "number of arrests" represents the total number of arrests, not the total number of persons arrested. Many individuals were arrested multiple times.

national			RUPTION STA			PROVIDERS					
ABORTION FEDERATION	1990	1991	1992	1993	1994	1995	1996	1997	1998	1999	Totals 1990-99
Violence											
Murder	0	0	0	1	4	0	0	0	2	0	7
Attempted Murder	0	2	0	1	8	1	1	2	1	0	16
Bombing	1	1	0	1	1	1	2.	6	1	1	15
Arson	10	8	19	12	11	14	3	8	4	7	96
Attempted Bombing / Arson	3	1	13	7	3	1	4	2	5	0	39
Invasion	19	29	26	24	2	4	0	7	5	1	117
Vandalism	26	44	116	113	42	31	29	105	46	23	575
Trespassing ¹										193	193
Butyric Acid Attacks	0	0	57	15	8	0	1	0	19	0	100
Anthrax / Bioterrorism Threats	0	0	0	0	0	0	0	0	12	35	47
Assault & Battery	6	6	9	9	7	2	1	9	4	0	53
Death Threats / Threats of Harm ²	7	3	8	78	59	41	13	11	25	2	247
Kidnapping	0	0	0	0	0	0	0	0	1	0	1
Burglar y ³	2	1	5	3	3	3	6	6	6	0	35
Stalking ⁴	1		ľ	188	22	61	52	67	13	1	404
Totals	15	10	22	278	91	107	72	93	49	3	1,945
Disruption	W.										
Hate Mail / Harassing Calls	21	142	469	628	381	255	605	2,829	915	82	6,327
Hate Email / Internet Harassment ⁵											
Hoax Devices / Suspicious Packages ⁶											
Bomb Threats	11	15	12	22	14	41	13	79	31	7	245
Picketing ⁷	45	292	2,898	2,279	1,407	1,356	3,932	7,518	8,402	1,808	29,937
Obstruction ⁸											
Totals	77	449	3,379	2,929	1,802	1,652	4,550	10,426	9,348	1,897	36,509
Clinic Blockades			7		nic.				···		
Number of Incidents	34	41	83	66	25	5	7	25	2	1	289
Number of Arrests ⁹	1,363	3,885	2,580	1,236	217	54	65	29	16	2	9,447

¹Tabulation of trespassing began in 1999.

 $^{^{2}}$ Death Threats, as of 2015, include any reported or discovered "Threats of Harm."

³ This category includes incidents of Burglary, Robbery, and Theft that occurred at a reproductive health facility.

⁴ Stalking is defined as the persistent following, threatening, and harassing of an abortion provider, staff member, or patient away from the clinic. Tabulation of stalking incidents began in 1993.

⁵ Tabulation of email harassment began in 2002. As of mid-November 2015, enhanced technology allowed for an increased ability to document internet harassment.

⁶ Tabulation of hoax devices began in 2002.

 $^{^{7}}$ NAF changed its method of collecting picketing data in 2012. Obstruction was separated into its own category.

⁸ Tabulation of obstructions began in 2012. Obstruction is defined as the act of causing a delay or an attempt to cause a delay in the conduct of business or prevent persons from entering or exiting an area. This would apply to violations of the FACE Act.

⁹ The "number of arrests" represents the total number of arrests, not the total number of persons arrested. Many individuals were arrested multiple times.

nat NATIONAL ABORTION	elemin is an arrangement of the element of the elem		ISTICS (Summary by N AGAINST ABORTIC	No. Contraction of the		
nat ABORTION FEDERATION	1977 to 89	1990 to 99	2000 to 09	2010 to 19	2020 to 22	Totals
Violence						
Murder	0	7	1	3	0	11
Attempted Murder	0	16	1	9	0	26
Bombing	25	15	1	1	0	42
Arson	64	96	14	15	11	200
Attempted Bombing / Arson	37	39	20	4	6	106
Invasion	247	117	25	60	43	492
Vandalism	244	575	570	541	304	2,234
Trespassing ¹		193	1,864	4,333	2,637	9,027
Butyric Acid Attacks	0	100	0	0	0	100
Anthrax / Bioterrorism Threats	0	47	614	2	4	667
Assault & Battery	58	53	71	132	217	531
Death Threats / Threats of Harm ²	70	247	88	351	600	1,356
Kidnapping	2	1	1	0	0	4
Burglary ³	20	35	98	158	64	375
Stalking ⁴		404	110	106	124	744
Totals	767	1,945	3,478	5,715	4,010	15,915
Disruption						
Hate Mail / Harassing Calls	192	6,327	6,210	8,917	8,825	30,471
Hate Email / Internet Harassment⁵			345	128,237	69,437	198,019
Hoax Devices / Suspicious Packages ⁶			160	128	171	459
Bomb Threats	237	245	129	51	24	686
Picketing ⁷	847	29,937	110,600	411,837	341,696	894,917
Obstruction ⁸				9,677	7,251	16,928
Totals	1,276	36,509	117,444	558,847	427,404	1,141,480
Clinic Blockades						
Number of Incidents	385	289	87	290	19	1,070
Number of Arrests ⁹	24,380	9,447	4	18	65	33,914

¹Tabulation of trespassing began in 1999.

² Death Threats, as of 2015, include any reported or discovered "Threats of Harm."

³ This category includes incidents of Burglary, Robbery, and Theft that occurred at a reproductive health facility.

⁴ Stalking is defined as the persistent following, threatening, and harassing of an abortion provider, staff member, or patient away from the clinic. Tabulation of stalking incidents began in 1993.

⁵ Tabulation of email harassment began in 2002. As of mid-November 2015, enhanced technology allowed for an increased ability to document internet harassment.

⁶ Tabulation of hoax devices began in 2002.

 $^{^{7}}$ NAF changed its method of collecting picketing data in 2012. Obstruction was separated into its own category.

⁸ Tabulation of obstructions began in 2012. Obstruction is defined as the act of causing a delay or an attempt to cause a delay in the conduct of business or prevent persons from entering or exiting an area. This would apply to violations of the FACE Act.

⁹ The "number of arrests" represents the total number of arrests, not the total number of persons arrested. Many individuals were arrested multiple times.